

SW AP313 Approving Vouchers

Web Based Training



Welcome to Cardinal Training

This training provides participants with the skills and information necessary to use Cardinal and is not intended to replace existing Commonwealth and/or agency policies.

This course, and the supplemental resources listed below, are located on the Cardinal website (www.cardinalproject.virginia.gov) under Training.

Cardinal Reports Catalogs are located on the Cardinal website under Resources:

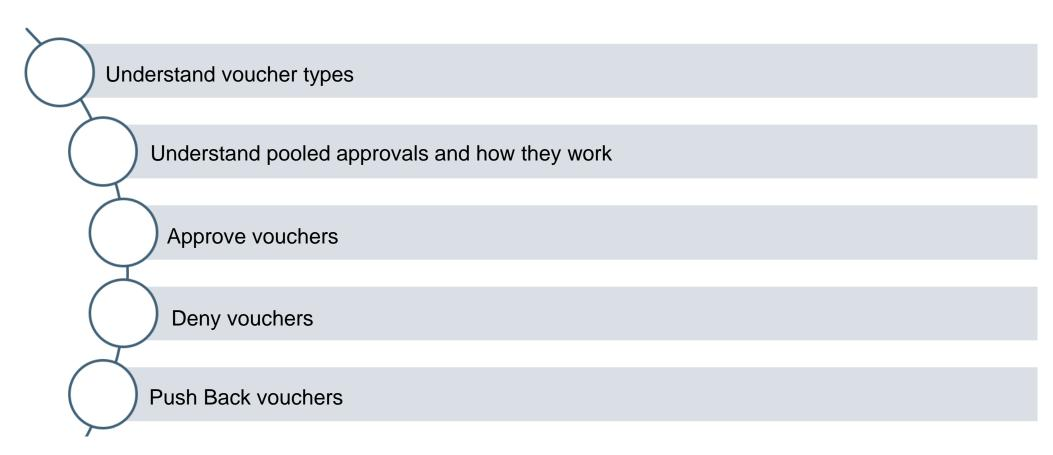
- Instructor led and web based training course materials
- Job aids on topics across all functional areas
- Variety of simulations
- Glossary of frequently used terms

The Cardinal screenshots included in this training course show system pages and processes that some users may not have access to due to security roles and/or how specific responsibilities relate to the overall transaction or process being discussed.

For a list of available roles and descriptions, see the Statewide Cardinal Security Handbook on the Cardinal website in the Security section under Resources.



After completing this course, you will be able to:





Voucher Approval Process



1

Voucher Approval Process

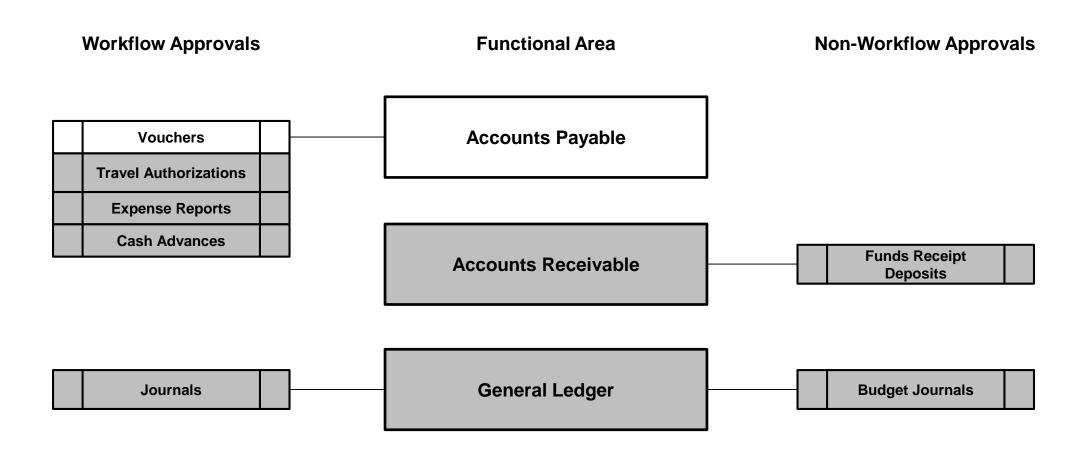
This lesson covers the following topics:

- Voucher Approval Overview
- Voucher Types
- Pooled Approval
- Voucher Approval Workflow Routing
- Voucher Approvals
- Vouchers Denied NOT Deleted



Voucher Approval Overview

Cardinal uses Workflow to route transactions, including vouchers, to the appropriate approvers' Worklists.





Voucher Approval Overview (continued)

Every voucher entered online in Cardinal must have at least one online approval. Additional approvals may be required, if certain conditions are met.

A voucher cannot enter the approval process until it passes error and budget checking.

Workflow routes vouchers requiring your approval to your worklist.

You can approve the voucher on the **Voucher Approval** page by clicking the voucher link on your worklist or by navigating directly to the **Voucher Approval** page.

A voucher may appear on your worklist a second time if it was modified after approval but before voucher post.

Interfacing Agencies:

Interfaced vouchers receive agency level approval(s) prior to being uploaded into Cardinal. An interfaced voucher only requires online approval(s) in Cardinal if the voucher is modified or corrected online in Cardinal or if the voucher requires DOA approval (e.g., capital outlay projects, legal services, etc.).



Voucher types include:

- Regular Vouchers: Vouchers that are entered directly from an invoice and paid from the Treasury bank account.
- Regular Petty Cash Vouchers: Regular vouchers that are paid from the Petty Cash bank account(s).
- **Adjustment Vouchers**: Vouchers that adjust the amount of a previously entered regular voucher (i.e., credit or debit memo).

Pooled Approval

Pooled worklists are shared by multiple approvers. A voucher that requires approval is directed to all of the approvers in that pool; the voucher requiring approval appears on all of their worklists.

Any approver in the pool can take action on the voucher. When one of the approvers completes an action on the voucher, it is removed from all of the approvers' worklists since it has been worked.

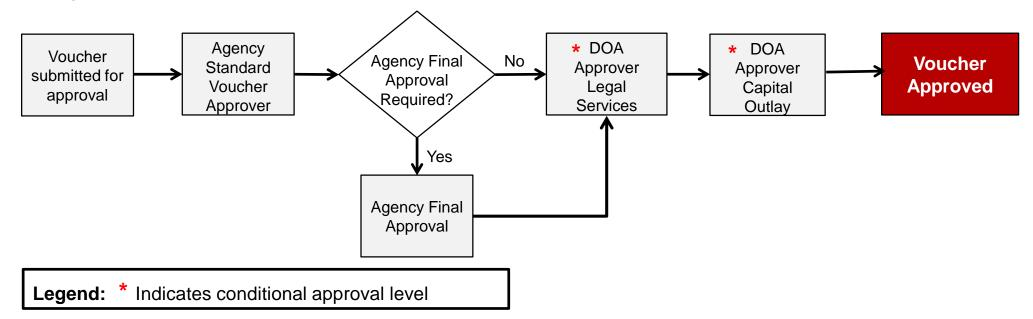
There can only be one pooled worklist for each level of approval.



Voucher Approval Workflow Routing

All vouchers entered or updated online go through the full approval workflow. This diagram shows the approval process workflow routing for:

- Regular Petty Cash Vouchers
- Regular Treasury Vouchers



Interfacing Agencies:

Interfaced vouchers that have not been updated online only go through workflow if one or more of the conditional approvals is required.



Required and Optional approvals for vouchers entered or updated online as well as Conditional approvals for all vouchers include:

Required Approval:

• Agency Standard Voucher Approval: This approval is required for all vouchers based on the Business Unit (which identifies each agency and each agency petty cash account). Only users with Approver roles can access and approve that voucher.

Optional Approval:

Agency Final Voucher Approval: This
approval is optional for agencies that require
two levels of approval. Usage of the COVA
Final Voucher Approval applies to all vouchers
processed within a Business Unit.

| Voucher Approvals Routing Order | | | | | | | |
|--|-------------|--|--|--|--|--|--|
| Agency Standard Voucher Approval | Required | | | | | | |
| Agency Final Voucher Approval | Optional | | | | | | |
| DOA Approval - Capital Outlay (DOA PreAudit) | Conditional | | | | | | |
| DOA Approval - Legal Services (DOA PreAudit) | Conditional | | | | | | |



Voucher Approvals (continued)

Conditional Approvals:

- DOA Approval Capital Outlay: This
 approval is required if the Program Code
 begins with 9980 and the Summary Project is
 not exempt (e.g., Capital Outlay Project has
 not received their environmental impact
 study).
- **DOA Approval Legal Services:** This approval is required if the **Account** on the voucher is **5012430.**

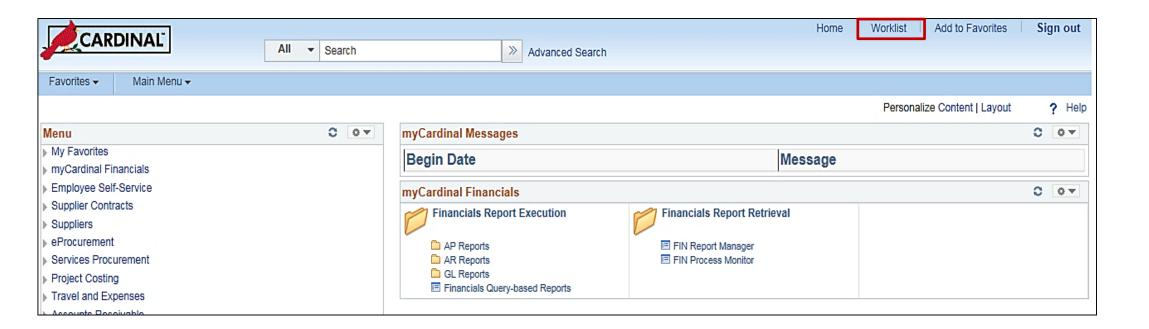
| Voucher Approvals Routing Order | | | | | | | |
|---|-------------|--|--|--|--|--|--|
| Agency Standard Voucher Approval | Required | | | | | | |
| Agency Final Voucher Approval | Optional | | | | | | |
| DOA Approval - Capital Outlay (DOA PreAudit) | Conditional | | | | | | |
| DOA Approval - Legal Services (DOA PreAudit) | Conditional | | | | | | |



Voucher Approvals: Steps

Vouchers are approved on the **Voucher Approval** page. You can access it by clicking the **Worklist** link on the Cardinal **Home** page or by direct navigation.

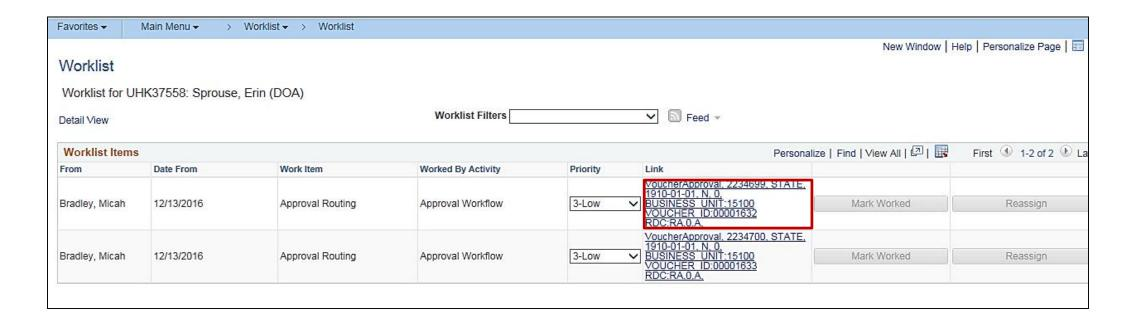
To access the **Voucher Approval** page via the worklist, click the **Worklist** link located at the top right of the **Home** page.





Voucher Approvals: Steps (continued)

The **Worklist** page displays. Click the link for the voucher that you wish to approve.

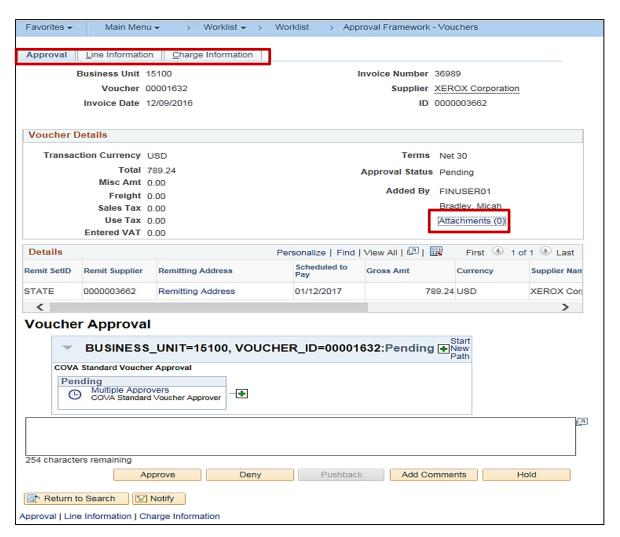




Voucher Approvals: Steps (continued)

The approval page opens. Review the voucher details based on relevant policies before approving:

- On the Approval tab (default tab when the page opens), review the voucher header and voucher details.
- Attachments if the voucher has attachments, the Attachments link will have the number in parenthesis, e.g., (1). In this example, the voucher does not have an attachment. For a detailed listing of the file extensions that are allowed as attachments in Cardinal, see the appendix section of this course.
- Click the Line Information tab to review the voucher line information.
- Click the Charge Information tab to review the charge distribution information



Click on image to enlarge



Voucher Approvals: Options

If the voucher is entered online or interfaced and updates are made online, you have three options:

Approve:

 To approve a voucher, click the Approve button. Cardinal routes the voucher for any conditional approvals that may be needed.

Pushback:

To push back a voucher, click the **Pushback** button. This feature routes the voucher to the previous approver for updates and re-approval. It is only available when there are multiple levels of approval required and the voucher has reached the second level of approval. If you push back a voucher, Cardinal sends an email and a worklist notification to the previous approver on the approval path. If you push back a voucher, you should add comments to explain the reason.

Deny:

- To deny a voucher, click the **Deny** button. You must add comments explaining why you are denying the voucher. Cardinal sends an email and a worklist notification to the Voucher Processor. A denied voucher can be edited, saved, and resubmitted for approval.
- If an interfaced voucher is denied, no e-mail is sent to the agency. Interfacing agency approvers should check voucher status on a regular basis.
- You can identify vouchers that have been denied by running the Vouchers Denied NOT Deleted (V_AP_VCHRS_DND_NOT_DLTD) query.



Voucher Approvals: Direct Navigation

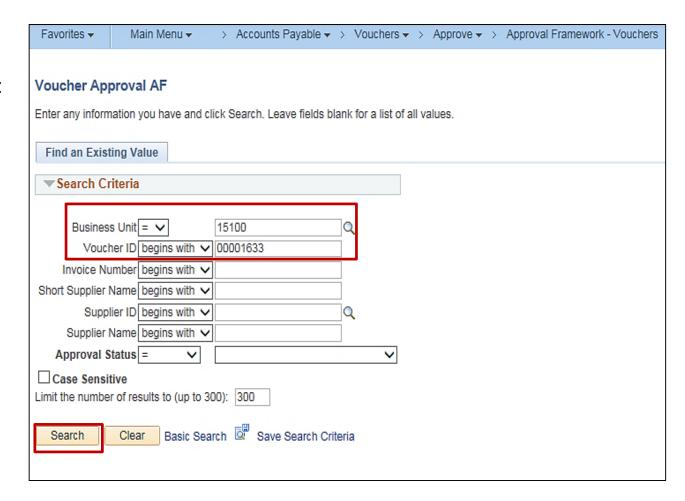
You can also approve a voucher by directly navigating to the **Voucher Approval** page using the following path:

Main Menu > Accounts Payable > Vouchers > Approve > Approval Framework - Vouchers

The **Voucher Approval** search page displays.

Enter the search criteria for the voucher you want to approve and then click the **Search** button.

Once the voucher displays, the steps to approve are the same as selecting from the worklist.



Click on image to enlarge

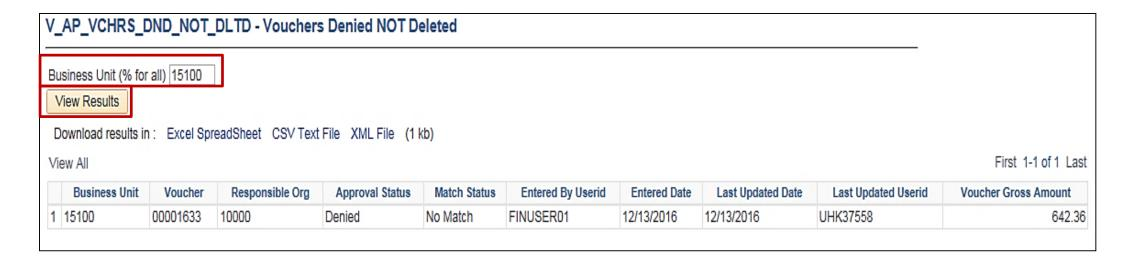
Vouchers Denied NOT Deleted

To access this query, use the following path:

Main Menu > Reporting Tools > Query > Query Viewer

In the **Query Name** field, enter **V_AP_VCHRS_DND_DLTD**, then select how you want the results to display. In the example below, **HTML** was selected.

Enter your **Business Unit** and click the **View Results** button to view denied vouchers.





Simulation: Approve Time

You will now view a simulation that demonstrates approving, denying, or pushing back a voucher in Cardinal.

Click on the icon below to start the simulation.





Now is your opportunity to check your understanding of the course material.

Read the question on the next slide(s), select answer(s) and click **Submit** to see if you chose the correct response.



Interfaced vouchers only require online approval(s) at the agency level in Cardinal if the voucher is modified or corrected online in Cardinal.

- True
- False

A voucher may appear on your worklist a second time if it is modified before voucher post.

- True
- False

You can only push back a voucher once it has reached the second level of approval. This feature routes the voucher to the previous approver for update and resubmission.

- True
- False



AP313

Approving Vouchers

In this course, you learned:

- Understanding voucher types
- Understand pooled approvals and how they work
- Approve vouchers
- Deny vouchers
- Push Back vouchers

Course Evaluation

Congratulations! You successfully completed the **SW AP313: Approving Vouchers** course.

Click here to access the evaluation survey for this course.

Once you have completed and submitted the survey, close the survey window. To close the web based training course, click the [X] button in the upper right corner.





- Allowed Extensions on Attachments in Cardinal
- Diagrams and Screenshots



Allowed Extensions on Attachments in Cardinal

The following is a list of file extensions that are allowed on attachments uploaded to Cardinal. You should only attach key supporting documents that either enhance the electronic Cardinal transaction approval process or are instrumental as part of the transaction history. The Cardinal system should not be relied upon to maintain agency documentation and should not be considered the official retention source of the agency. Supporting documents, as required by all applicable regulatory/governing bodies, should be maintained by the agency apart from the Cardinal attachment functionality.

| Allowed Extensions on Attachments in Cardinal | | | | | | | | |
|---|-------|-------|--|--|--|--|--|--|
| .BMP | .CSV | .DOC | | | | | | |
| .DOCX | .JPE | .JPEG | | | | | | |
| .JPG | .MSG | .PDF | | | | | | |
| .PNG | .PST | .RTF | | | | | | |
| .TIF | .TIFF | .TXT | | | | | | |
| .XLS | .XLSX | .XML | | | | | | |

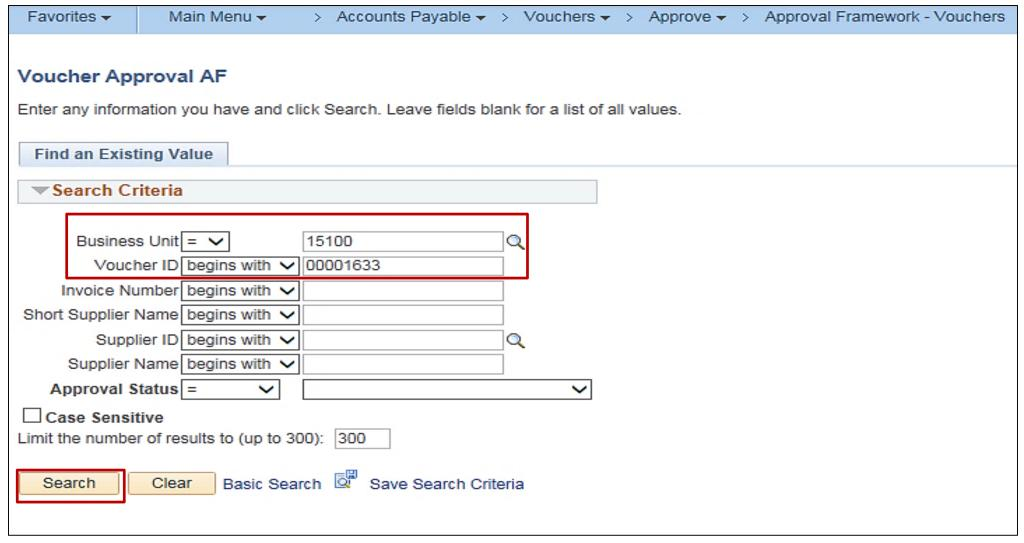


Voucher Approval Page

| Favorites - | Main Menu - | > | Worklist ▼ | > | Worklist | > Appr | oval Fram | nework - Vou | chers | |
|-----------------|--|-------------------|-----------------------|-----|----------------------------|-----------|-----------|--------------|-------------|---------------|
| | ' | | | | | | | | | |
| Approval | Line Information | <u>C</u> harg | e Information | 1 | | | | | | |
| В | Business Unit 15100 Invoice Number 36989 | | | | | | | | | |
| | Voucher 00 | 001632 | | | Supplier XEROX Corporation | | | | | on |
| | Invoice Date 12 | /09/2016 | | | ID 000003662 | | | | | |
| | | | | | | | | | | |
| Voucher D | etails | | | | | | | | | |
| Transact | tion Currency Us | SD | | | | | - | Terms Net | 30 | |
| | Total 78 | 9.24 | | | | | Approval | Status Per | ndina | |
| | Misc Amt 0. | | | | | , | | | | |
| | Freight 0. | 00 | | | | | Add | led By FIN | USER01 | |
| | Sales Tax 0. | 00 | | | | | | Bra | dley, Micah | |
| | Use Tax 0. | | | | | | | Atta | chments (0) | |
| | Entered VAT 0. | 00 | | | | | | | | |
| Details | | | | | Personali | ze Find | View All | | First ④ | 1 of 1 D Last |
| Remit SetID | Remit Supplier | Remitting | Address | | Schee Pay | duled to | Gross An | nt | Currency | Supplier Nam |
| STATE | 0000003662 | Remitting Address | | | 01/12 | /2017 | | 789.24 | USD | XEROX Con |
| < | | | | | | | | | | > |
| Voucher | Approval | | | | | | | | | |
| _ | BUSINESS | | E400 NO | | | -000046 | 220.D. | 1: [=] | start | |
| | BUSINESS_ | UNIT-1 | 5100, VC | UCI | HEK_ID | -000016 | 32.Fei | naing 🛨 | Path | |
| COVA | Standard Voucher | Approval | | | | | | | | |
| Pen | ding Multiple Approv | ore | | | | | | | | |
| | COVA Standard | | prover - | | | | | | | |
| | | | | | | | | | | |
| | | | | | | | | | | لي |
| | | | | | | | | | | |
| 254 character | re remaining | | | | | | | | | |
| 254 Character | | rove | De | DV. | | Pushback | | Add Comme | nte | Hold |
| | Арр | TOVE | De | ııy | | LUSHDACK | | Aud Comme | III | Tiold |
| Return to | Search 🖺 N | otify | | | | | | | | |
| Approval Line | Approval Line Information Charge Information | | | | | | | | | |



Voucher Approval – Direct Navigation



End Of Appendix

Congratulations! You successfully completed the appendix section of **SW AP313**: Cardinal Approving Vouchers course.

To close the web based training course, click the 'X' button in the upper right corner.